Artisan Global Opportunities

Benchmark: MSCI ACWI Growth NR USD



Investment Strategy

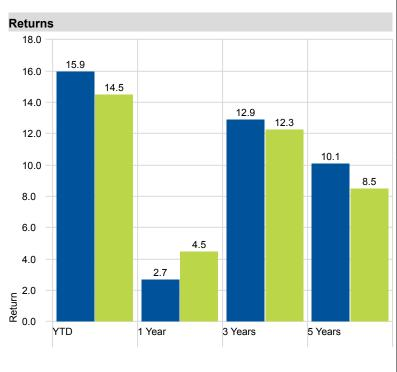
The investment team seeks to invest in companies with franchise characteristics that are benefiting from an accelerating profit cycle and are trading at a discount to private market value.

Security Selection

Identify companies with franchise characteristics and defensible competitive positions Invest in emerging profit cycles

Purchase stocks at a discount to private market value

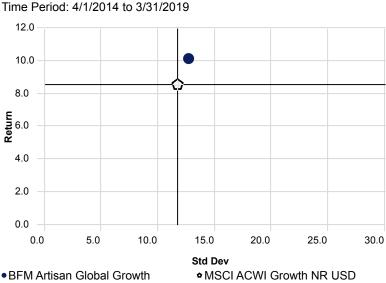
Capital Allocation—Garden, Crop, Harvest® Investing Build position size according to conviction

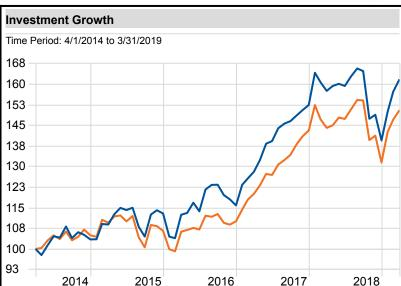




■MSCI ACWI Growth NR USD

Risk-Reward

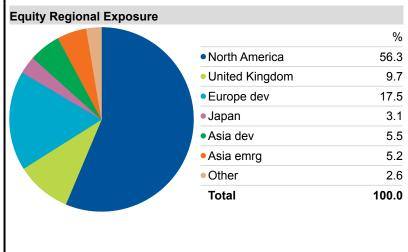




Return Date: 3/31/2019

BFM Artisan Global Growth 161.8 -MSCI ACWI Growth NR USD 150.5

Top 10 Holdings		Risk Statistics	
	Portfolio Weighting %		5 Years
IHS Markit Ltd	6.22	Alpha	1.42
Visa Inc Class A	4.32	Beta	1.02
Techtronic Industries Co Ltd	3.84	R2	88.02
AstraZeneca PLC	3.53	Std Dev	12.76
Bank of America Corporation	3.40	Sid Dev	12.70
Worldpay Inc Class A	3.27	Sharpe Ratio	0.76
Boston Scientific Corp	3.25	Batting Average	55.00
Tencent Holdings Ltd	2.79		
Lonza Group Ltd	2.79		
Anthem Inc	2.74		



Past performance is no guarantee of future performance. The price of the shares of each Fund and the income received from each Fund may go down as well as up, and investors may note get back the full amount that they invested. Investment in any of the Funds involves risks described in the Funds' prospectus. Currency fluctuations will affect the value of overseas investments.