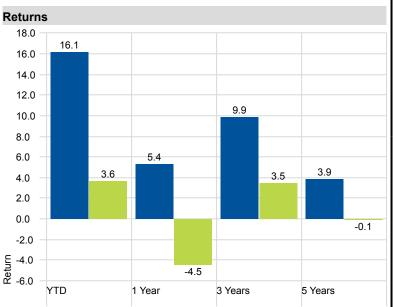
# Schroder ISF Global Emerging Markets Opportunities C Return Date: 30/09/2019

Benchmark: MSCI EM PR USD

### Investment Strategy

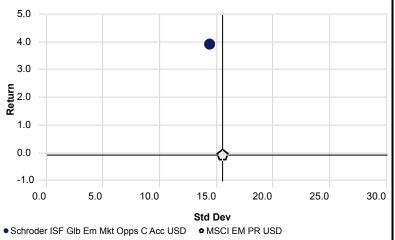
The fund aims to provide capital growth and income by investing in equity and equity related securities of companies in emerging market countries worldwide. The fund invests at least two-thirds of its assets in equity and equity related securities of companies in emerging market countries worldwide. The fund may invest up to 40% of its assets in cash and global bonds in order to protect returns when the investment manager believes stock markets are expected to be particularly weak. The fund typically holds 40- 60 positions. The fund may invest in money market instruments and hold cash.



Schroder ISF Glb Em Mkt Opps C Acc USD MSCI EM PR USD

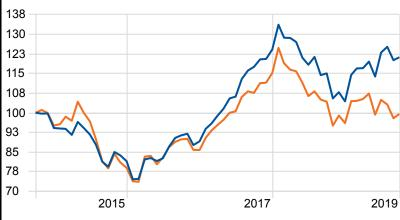
#### **Risk-Reward**

Time Period: 01/10/2014 to 30/09/2019



## Investment Growth

Time Period: 01/10/2014 to 30/09/2019



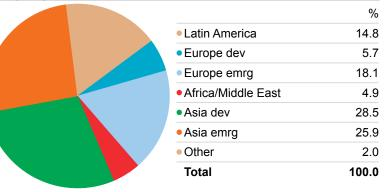
Schroder ISF Glb Em Mkt Opps C Acc USD

121.2 -MSCI EM PR USD

99.6

Top 10 Holdings		Risk Statistics		
	Portfolio Weighting %		5 Years	
Samsung Electronics Co Ltd	6.45	Alpha	3.78	
Taiwan Semiconductor Manufacturing Co Ltd	4.57	Beta	0.87	
Alibaba Group Holding Ltd ADR	4.48			
Naspers Ltd Class N	3.85	R2	88.87	
Tencent Holdings Ltd	2.69	Std Dev	14.39	
Petroleo Brasileiro SA Petrobras Participating Preferred	2.47	Sharpe Ratio	0.27	
China Mengniu Dairy Co Ltd	2.30		50.00	
China Petroleum & Chemical Corp Class H	2.30	Batting Average	58.33	
Samsung SDI Co Ltd	2.24			
Midea Group Co Ltd Class A	2.21			

#### Equity Regional Exposure



Operations		Fund Information		Fund Statistics	
Firm Name	Schroder Investment Management (Europe) S.A.	Base Currency	US Dollar	Fund Size	1,505,687,555.00
Manager Name	Multiple	Inception Date	19/01/2007	# of Holdings	77
Manager Tenure (Years)	12.75	Annual Report Net Expense Ratio	1.35	Average Market Cap (mil)	24,309.09
ISIN	LU0269905302	Morningstar Rating Overall	****	P/E Ratio	12.18

Past performance is no guarantee of future performance. The price of the shares of each Fund and the income received from each Fund may go down as well as up, and investors may note get back the full amount that they invested. Investment in any of the Funds involves risks described in the Funds' prospectus. Currency fluctuations will affect the value of overseas investments.

Information provided by BF&M Investment Services Limited, licensed to conduct Investment Business by the Bermuda Monetary Authority under the Investment Business Act.

