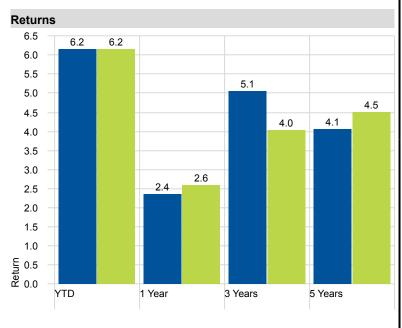
MFS Meridian Emerging Markets Debt I1 USD

Benchmark: JPM EMBI Plus TR USD



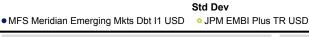
Investment Strategy

The Fund's objective is total return, measured in U.S. dollars. The Fund invests primarily (at least 70%) in emerging market debt instruments. The Fund generally focuses its investments in U.S. dollar denominated emerging market debt instruments but may also invest in emerging market debt instruments issued in other currencies. Such emerging market countries are located in Latin America, Asia, Africa, the Middle East, and the developing countries of Europe, primarily Eastern Europe. The Fund generally focuses its investments in government and government-related debt instruments but may also invest in corporate debt instruments. The Fund may invest all of its assets in below investment grade debt instruments. The Fund may invest a relatively large percentage of the Fund's assets in a small number of countries and/ or a particular geographic region.



Time Period: 01/04/2014 to 31/03/2019 6.0 5.0 4.0 English 3.0 2.0

4.0



2.0

■MFS Meridian Emerging Mkts Dbt I1 USD ■JPM EMBI Plus TR USD

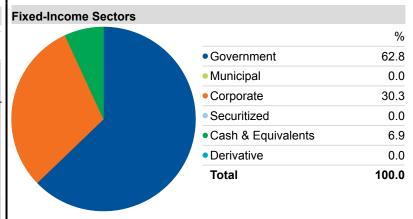
Risk-Reward

1.0 — 0.0 —

Investment Growth	
Time Period: 01/04/2014 to 31/03/2019	
125	\
120	
115	VVV
110	
105	
100	2010
2015 2017	2019
MEG Maridian Engaging Mits Dkt M HOD 400.4 IDM EMPLIDIAN TO HOD	404.0

Return Date: 31/03/2019

■MFS Meridian Emerging Mkts Dbt I1 USD	122.1	-JPM EMBI Plus TR USD	124.6
Credit Rating Breakdown	Maturity Breakdown		
AAA %	1.25	1-3 Yr %	5.35
AA %	2.82	3-5 Yr %	15.17
A %	6.07	5-7 Yr %	12.50
BBB %	34.09	7-10 Yr %	31.30
BB %	21.96	10-15 Yr %	10.98
В %	25.37	15-20 Yr %	4.66
В %	1.56	20-30 Yr %	17.50
Not Rated %	6.87	30+ Yr %	1.44



Operations Fund Information		Fund Statistics			
Firm Name	MFS Meridian Funds	Base Currency	US Dollar	Fund Size	2,750,481,510.00
Manager Name	Matthew W. Ryan	Inception Date	23/09/2005	Average Coupon	5.74
Manager Tenure (Years)	20.67	Annual Report Net Expense Ratio	0.89	Average Eff Duration	6.83
ISIN	LU0219455952	Morningstar Rating Overall	***	Average Credit Quality	ВВ

Past performance is no guarantee of future performance. The price of the shares of each Fund and the income received from each Fund may go down as well as up, and investors may note get back the full amount that they invested. Investment in any of the Funds involves risks described in the Funds' prospectus. Currency fluctuations will affect the value of overseas investments.

8.0

6.0