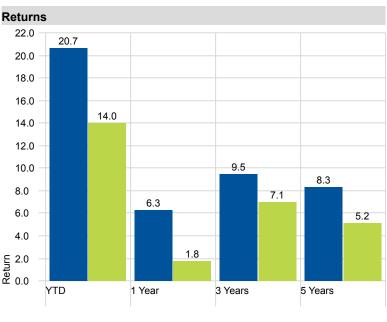
MFS Meridian US Value I1 USD

Benchmark: MSCI US Large Cap Value PR USD



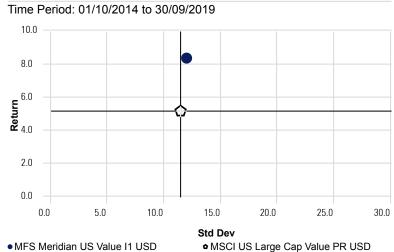
Investment Strategy

The Fund's objective is capital appreciation, measured in U.S. dollars. The Fund invests primarily (at least 70%) in U.S. equity securities. The Fund may also invest in non-U.S. equity securities. The Fund generally focuses its investments in companies it believes to be undervalued compared to their perceived worth (value companies). The Fund generally focuses its investments in larger companies, but may invest in companies of any size.



■MFS Meridian US Value I1 USD	■MSCI US Large Cap Value PR USD

Risk-Reward





Return Date: 30/09/2019

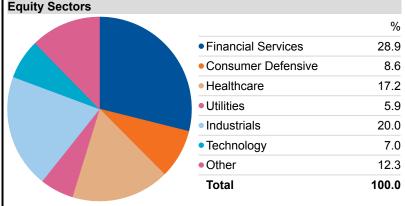
Top 10 Holdings		Risk Statistics	
	Portfolio Weighting %		5 Years
JPMorgan Chase & Co	4.47	Alpha	2.96
Johnson & Johnson	3.27	Beta	1.02
Medtronic PLC	3.04	R2	95.07
Comcast Corp Class A	3.04		95.07
Accenture PLC Class A	3.01	Std Dev	12.01
Northrop Grumman Corp	2.98	Sharpe Ratio	0.64
Honeywell International Inc	2.53	Batting Average	66.67
Aon PLC	2.44		
Texas Instruments Inc	2.25		

2.23

149.2 - MSCI US Large Cap Value PR USD 128.7

-MFS Meridian US Value I1 USD

Duke Energy Corp



Operations		Fund Information		Fund Statistics	
Firm Name	MFS Meridian Funds	Base Currency	US Dollar	Fund Size	1,525,810,829.00
Manager Name	Steven R. Gorham	Inception Date	23/09/2005	# of Holdings	92
Manager Tenure (Years)	17.67	Annual Report Net Expense Ratio	0.83	Average Market Cap (mil)	81,209.99
ISIN	LU0219445649	Morningstar Rating Overall	***	P/E Ratio	17.93

Past performance is no guarantee of future performance. The price of the shares of each Fund and the income received from each Fund may go down as well as up, and investors may note get back the full amount that they invested. Investment in any of the Funds involves risks described in the Funds' prospectus. Currency fluctuations will affect the value of overseas investments.