# Inflation Strategy Fund

### INSTITUTIONAL CLASS ACCUMULATION SHARES

### **Fund Description**

The Inflation Strategy Fund is a comprehensive real return asset allocation solution designed to hedge global inflation risks while targeting enhanced after inflation return. It invests actively in global inflation-linked bonds, commodities, emerging market (EM) currencies, real estate and gold. In addition, tail risk hedging strategies are used to limit the impact of periodic market stresses that may affect inflation-related assets.

### **Potential Investor Benefits**

The potential benefits of the Inflation Strategy Fund include:

\* Strategic allocation to a comprehensive set of real assets, enhanced by active management of these assets.

\* Portfolio diversification relative to a traditional portfolio comprising stocks and bonds

\* Robust risk diversification and management, including strategies to explicitly hedge against systemic market risks

### **Potential Fund Advantage**

The fund combines top-down macroeconomic views from PIMCO's Global Investment Committee and Asset Allocation Committee with bottom-up relative value ideas from the specialist Real Return team

### **Risks of Investing**

Unit value can go up as well as down and any capital invested in the fund may be at risk. The fund may invest in non-U.S. and non-eurozone securities which involve potentially higher risks including currency fluctuations and political or economic developments. These may be enhanced when investing in emerging markets. Funds that invest in high-yield, lower-rated securities, will generally involve greater volatility and risk to principal than investments in higher-rated securities. The fund may use derivatives for hedging or as part of its investment strategy which may involve certain costs and risks. Portfolios investing in derivatives could lose more than the principal amount invested. For more details on the fund's potential risks, please read the Prospectus and Key Investor Information Document.

### **Key Facts**

	Accumulation
Bloomberg Ticker	PIMISIA
ISIN	IE00B973QR36
Sedol	B973QR3
CUSIP	G7098D649
Valoren	20357252
WKN	A1KBBN
Inception Date	14/02/2013
Distribution	-
Unified Management Fee	0.90% p.a.
Fund Type	UCITS
Portfolio Manager	Nic Johnson, Lorenzo Pagani, Daniel He
Total Net Assets	71.70 (USD in Millions)
Fund Base Currency	USD
Share Class Currency	USD

### MANAGER

PIMCO Global Advisors (Ireland) Limited

### **INVESTMENT ADVISOR**

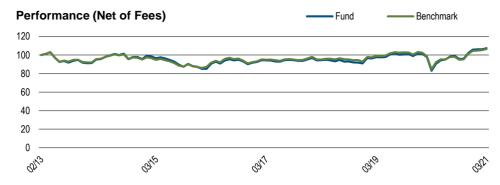
PIMCO LLC

For questions regarding the PIMCO Funds: Global Investors Series plc, please call +353 1 7769990. Retail investors should contact their Financial intermediary.

pimco.com

### INFLATION STRATEGY FUND

# ΡΙΜΟΟ



### **Fund Statistics**

Effective Duration (yrs)	5.80
Current Yield (%)*	0.76
Estimated Yield to Maturity (%)*	2.48
Average Coupon (%)	0.88

Chart shows performance from the first month-end, rebased to 100, for the oldest share class. Past Performance is not a guarantee or reliable indicator of future results and no guarantee is being made that similar returns will be achieved in the future. Source: PIMCO

Performance (Net of Fees)	1 Mo.	3 Mos.	6 Mos.	1 Yr.	3 Yrs.	5 Yrs.	SI
Institutional, Acc (%)	1.23	1.52	12.15	29.35	4.41	3.52	0.85
Benchmark (%)	1.10	1.98	12.16	25.95	3.85	3.02	_

Past Performance is not a guarantee or reliable indicator of future results and no guarantee is being made that similar returns will be achieved in the future.

Performance (Net of Fees)	Mar'2016-Mar'2017	Mar'2017-Mar'2018	Mar'2018-Mar'2019	Mar'2019-Mar'2020	Mar'2020-Mar'2021
Institutional, Acc (%)	4.33	0.11	3.51	-14.99	29.35
Benchmark (%)	3.42	0.18	4.19	-14.65	25.95

Past Performance is not a guarantee or reliable indicator of future results and no guarantee is being made that similar returns will be achieved in the future.

Calendar Year (Net of Fees)	2014	2015	2016	2017	2018	2019	2020	YTD
Institutional, Acc (%)	4.84	-8.71	4.94	4.05	-4.63	11.92	4.04	1.52
Benchmark (%)	3.40	-8.51	6.11	4.43	-3.66	11.12	1.14	1.98

Past Performance is not a guarantee or reliable indicator of future results and no guarantee is being made that similar returns will be achieved in the future. The benchmark is the Inception to 3/31/17 45% GlbI Adv ILB Index, 30% FTSE NAREIT GlbI Real Estate Dev REITS Only Index, 15% BBG Commodity TR Index, 10% BBG Gold TR Index (USD Unhedged). 4/1/17 onwards 45% BBG Barclays GlbI Inflation Linked 1-30yrs Index, 15% BBG Barclays EM Gov ILB Index, 10% BBG Commodity TR Index, 10% FTSE NAREIT GlbI RE Dev TR Index, 15% Alerian MLP TR Index, 5% BBG Gold Subindex TR (USD Unhedged). All periods longer than one year are annualised. SI is the performance since inception.

### ABOUT THE BENCHMARK

The benchmark is a blend of 45% Bloomberg Barclays Global Inflation Linked 1-30yrs Index (USD hedged), 15% Bloomberg Barclays Emerging Market Government ILB Index (USD unhedged), 10% Bloomberg Commodity Total Return Index, 10% FTSE NAREIT Global Real Estate Developed Total Return Index (USD unhedged), 15% Alerian MLP Total Return Index and 5% Bloomberg Gold Subindex Total Return Index. The Bloomberg Barclays Global Inflation Linked 1-30yrs Index measures the performance of the major developed market government inflation-linked bond markets. It is market capitalization weighted and includes maturities up to 30 years. The Bloomberg Barclays Emerging Market Government ILB Index measures the performance of the major emerging market government inflation-linked bond markets and is market capitalization weighted. The Bloomberg Commodity Total Return Index is an unmanaged index composed of futures contracts on a number of physical commodities. The index is designed to be a highly liquid and diversified benchmark for commodities as an asset class. The FTSE NAREIT Global Real Estate Developed Total Return Index is a free-float adjusted, market capitalization-weighted index designed to track the performance of listed real estate companies worldwide. The Alerian MLP Total Return Index is a float-adjusted, capitalization-weighted index and the leading gauge of large and mid-cap energy master limited partnerships (MLPs). The Bloomberg Gold Subindex Total Return Index reflects the return on fully collateralized positions in the underlying commodity futures.

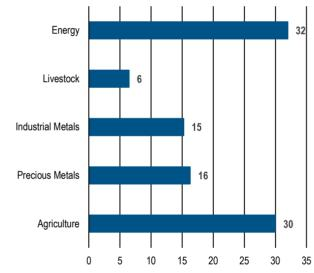
Unless otherwise stated in the prospectus or in the relevant key investor information document, the Fund is not managed against a particular benchmark or index, and any reference to a particular benchmark or index in this factsheet is made solely for risk or performance comparison purposes. <sup>+</sup>

## ΡΙΜΟΟ

### Top 10 Holdings (%MV)\*

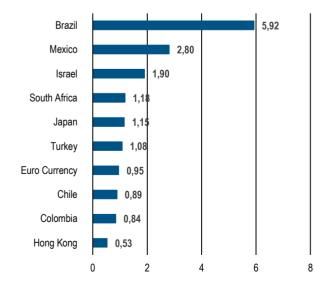
FNMA TBA 2.0% MAR 30YR	7.0
FNMA TBA 3.5% FEB 30YR	6.3
U S TREASURY INFLATE PROT BD	5.7
FRANCE GOVT OATE I/L	5.5
FNMA TBA 3.0% FEB 30YR	5.3
UK TSY 1.25% 2027 I/L GILT	4.2
U S TREASURY INFLATE PROT BD	4.1
U S TREASURY INFLATE PROT BD	3.8
GNMA II TBA 2.5% MAR 30YR JMBO	3.5
ITALIAN BTP BOND I/L *Top 10 holdings as of 31/12/2020, excluding derivatives. Source: PIMCO	3.3

### Commodity Exposure (%MV)



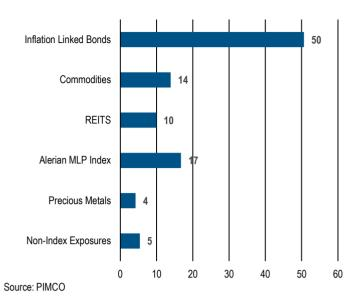
Source: Bloomberg

### Top 10 Currency Exposure (%MV)

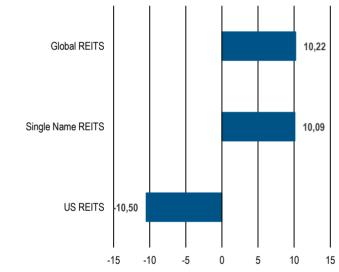


Source: PIMCO

#### Sector Allocation (%MV)

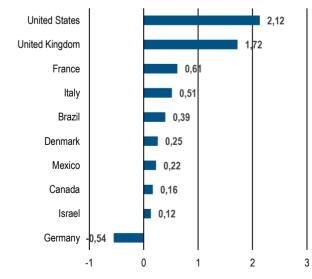


**REIT Exposure (%MV)** 



Source: PIMCO

### Top 10 Country Exposure (Duration in Years)



Source: PIMCO

### ΡΙΜΟΟ

<sup>†</sup> Differences in the Fund's performance versus the index and related attribution information with respect to particular categories of securities or individual positions may be attributable, in part, to differences in the pricing methodologies used by the Fund and the index."Yields reported gross of fees, the deduction of which will reduce the yield. Negative allocations may result from derivative positions and unsettled trades and does not imply the fund is short cash, is levered, or that the derivatives are not fully cash backed. Duration is the sensitivity of a fixed income security to a change in interest rates. The longer the duration of a fixed income security, the higher its sensitivity to interest rates. Duration Weighted Exposure (DWÉ%) is the percentage weight of each sector's contribution to the overall duration of the fund. Morningstar ratings are shown for funds with 4 or 5 star ratings only. Other share classes ratings are either lower or unavailable. A rating is not a recommendation to buy, sell or hold a fund. Copyright © 2021 Morningstar Ltd. All Rights Reserved. The information contained herein: (1) is proprietary to Morningstar and/or its content providers; (2) may not be copied or distributed; and (3) is not warranted to be accurate, complete or timely. Neither Morningstar nor its content providers are responsible for any damages or losses arising from any use of this information. Past performance is no guarantee of future results. Past Performance is not a guarantee or reliable indicator of future results and no guarantee is being made that similar returns will be achieved in the future. This communication is for information purposes only and must be accompanied or preceded by a PIMCO Funds: Global Investors Series plc prospectus. A copy of the fund's prospectus and Key Investor Information Document can be obtained free of charge from the Administrator: State Street Fund Services (Ireland) Limited, Telephone +353 1 776 9990, Fax +353 1 562 5519. The prospectus, the key investor information documents, the articles of association as well as the annual and semi-annual reports of PIMCO Funds: Global Investors Series plc may be obtained free of charge from the representative in Switzerland. The representative and the paying agent of PIMCO Funds. Global Investors Series plc in Switzerland is BNP Paribas Securities Services, Paris, succursale de Zurich, Selnaustrasse 16, 8002 Zurich. The prospectus, key investor information documents, the articles of association and the annual and semi-annual reports may be obtained free of charge in Luxembourg from the funds Luxembourg paying agent. The Luxembourg paying agent is BNP Paribas Securities Services, 23, avenue de la Porte-Neuve L-2085 Luxembourg. PIMCO Asia Limited is licensed pursuant to the Securities and Futures Ordinance in Hong Kong. PIMCO Europe Ltd (Company No. 2604517) is authorised and regulated by the Financial Conduct Authority (12 Endeavour Square, London E20 1JN) in the UK. The services provided by PIMCO Europe Ltd are not available to individual investors, who should not rely on this communication but contact their financial adviser. PIMCO Europe GmbH (Company No. 192083, Seidlstr. 24-24a, 80335 Munich, Germany), PIMCO Europe GmbH Italian Branch (Company No. 10005170963), PIMCO Europe GmbH Spanish Branch (N.I.F. W2765338E) and PIMCO Europe GmbH Irish Branch (Company No. 909462) are authorised and regulated by the German Federal Financial Supervisory Authority (BaFin) (Marie - Curie-Str. 24-28, 60439 Frankfurt am Main) in Germany in accordance with Section 32 of the German Banking Act (KWG). The Italian Branch, Irish Branch and Spanish Branch are additionally supervised by: (1) Italian Branch: the Commissione Nazionale per le Società e la Borsa (CONSOB) in accordance with Article 27 of the Italian Consolidated Financial Act; (2) Irish Branch: the Central Bank of Ireland in accordance with Regulation 43 of the European Union (Markets in Financial Instruments) Regulations 2017, as amended; and (3) Spanish Branch: the Comisión Nacional del Mercado de Valores (CNMV) in accordance with obligations stipulated in articles 168 and 203 to 224, as well as obligations contained in Tile V, Section I of the Law on the Securities Market (LSM) and in articles 111, 114 and 117 of Royal Decree 217/2008, respectively. The services provided by PIMCO Europe GmbH are available only to professional clients as defined in Section 67 para. 2 German Securities Trading Act (WpHG). They are not available to individual investors, who should not rely on this communication. | PIMCO (Schweiz) GmbH (registered in Switzerland, Company No. CH-020,4,038,582-2). The services provided by PIMCO (Schweiz) GmbH are not available to individual investors, who should not rely on this communication but contact their financial adviser. PIMCO Asia Pte Ltd (Registration No. 199804652K) is regulated by the Monetary Authority of Singapore. In Singapore this material is for Institutional and accredited Investors only. PIMCO Australia Pty Ltd, AFSL 246862 and ABN 54084280508, offers services to wholesale clients as defined in the Corporations Act 2001. PIMCO Japan Ltd, Financial Instruments Business Registration Number: Director of Kanto Local Finance Bureau (Financial Instruments Firm) No.382. Member of Japan Securities Investment Advisers Association and Investment Trusts Association. Investment management products and services offered by PIMCO Japan Ltd are offered only to persons within its respective jurisdiction, and are not available to persons where provision of such products or services is unauthorized. PIMCO Canada Corp provides services only to accredited investors within certain provinces or territories in accordance with applicable law. PIMCO provides services to qualified institutions and investors who fall within the category of professional client as defined in the FCA's Handbook. Retail investors wishing to purchase PIMCO Funds shares should do so via their financial intermediary. This report is not a public offer. This information is not for use within any country or with respect to any person(s) where such use could constitute a violation of the applicable law. PIMCO Funds: Global Investors Series plc is an umbrella type open-ended investment company with variable capital and is incorporated with limited liability under the laws of Ireland with registered number 276928. The information is not for use within any country or with respect to any person(s) where such use could constitute a violation of the applicable law. The information contained in this communication is intended to supplement information contained in the prospectus for this Fund and must be read in conjunction therewith. Investors should consider the investment objectives, risks, charges and expenses of these Funds carefully before investing. This and other information is contained in the Fund's prospectus. Please read the prospectus carefully before you invest or send money. Past performance is not a guarantee or a reliable indicator of future results and no guarantee is being made that similar returns will be achieved in the future. Returns are net of fees and other expenses and include reinvestment of dividends. The performance data represents past performance and investment return and principal value will fluctuate so that the PIMCO GIS Funds shares, when redeemed, may be worth more or less than the original cost. Potential differences in performance figures are due to rounding. The Fund may invest in non-U.S. or non-Eurozone securities which involves potentially higher risks including non-U.S. or non-Euro currency fluctuations and political or economic uncertainty. For informational purposes only. Please note that not all Funds are registered for sale in every jurisdiction. Please contact PIMCO for more information. For additional information and/or a copy of the Fund's prospectus, please contact the Administrator: State Street Fund Services (Ireland) Limited, Telephone +353-1-776-0142, Fax +353-1-562-5517. Copyright 2021, PIMCO.