## Alliance Bernstein Global High Yield I2 USD

The investment objective of the Portfolio is to produce high current income as

Return Date: 30/09/2019

Benchmark: BBgBarc Global High Yield TR USD

Investment Strategy

Returns

11.3

10.5

9.8

9.0

8.3 7.5

6.8 6.0

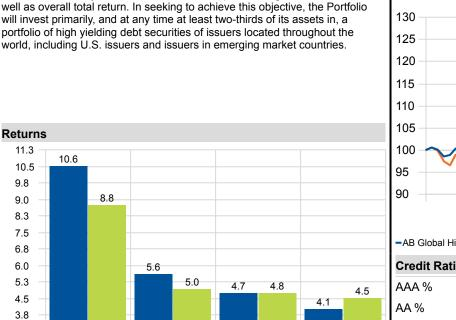
5.3

4.5

3.8 3.0 2.3 1.5 8.0 Return 0.0

## Investment Growth

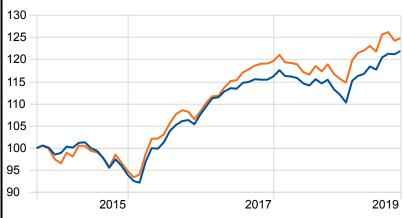
Time Period: 01/10/2014 to 30/09/2019



3 Years

5 Years

BBgBarc Global High Yield TR USD



AB Global High Yield I2 Acc

122.0 -BBgBarc Global High Yield TR USD 124.9

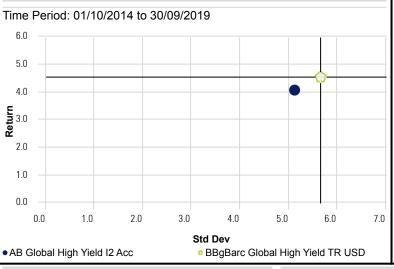
-	Credit Rating Breakdown		Maturity Breakdown		
	AAA %	14.10	1-3 Yr %	14.05	
	AA %	0.30	3-5 Yr %	16.34	
	Α%	2.20	5-7 Yr %	21.84	
	BBB %	16.70	7-10 Yr %	21.16	
	BB %	29.56	10-15 Yr %	4.46	
	В %	26.52	15-20 Yr %	2.64	
	В %	5.47	20-30 Yr %	3.44	
	Not Rated %	5.15	30+ Yr %	5.55	

**Risk-Reward** 

YTD

AB Global High Yield I2 Acc

1 Year



Fixed-Income Sectors

	%
<ul> <li>Government</li> </ul>	25.5
<ul> <li>Municipal</li> </ul>	0.2
Corporate	26.6
<ul> <li>Securitized</li> </ul>	5.3
Cash & Equivalents	1.1
Derivative	41.4
Total	100.0

Operations		Fund Information		Fund Statistics	
Firm Name	AllianceBernstein (Luxembourg) S.à r.l.	Base Currency	US Dollar	Fund Size	20,854,172,276.00
Manager Name	Multiple	Inception Date	25/04/2007	Average Coupon	7.06
Manager Tenure (Years)	22.08	Annual Report Net Expense Ratio	1.23	Average Eff Duration	3.89
ISIN	LU0154094527	Morningstar Rating Overall	***	Average Credit Quality	BB

Past performance is no guarantee of future performance. The price of the shares of each Fund and the income received from each Fund may go down as well as up, and investors may note get back the full amount that they invested. Investment in any of the Funds involves risks described in the Funds' prospectus. Currency fluctuations will affect the value of overseas investments.

Information provided by BF&M Investment Services Limited, licensed to conduct Investment Business by the Bermuda Monetary Authority under the Investment Business Act.

