Causeway Global Value Equity

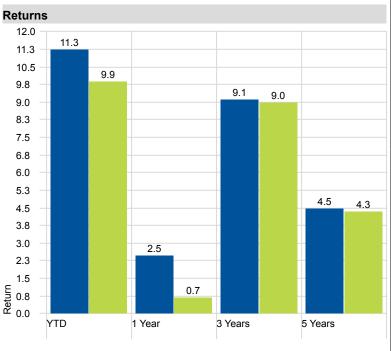
Investment Growth

Benchmark: MSCI ACWI NR USD

Investment Strategy

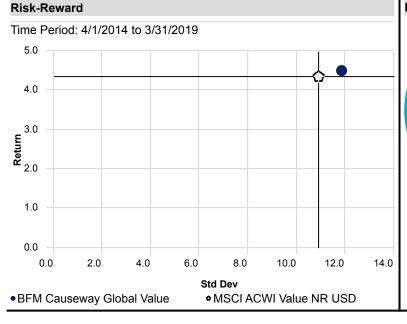
The global value portfolio is constructed from an equity universe composed of companies with market capitalizations greater than \$1 billion located throughout the global developed and emerging market countries. The investment process is comprised of three stages: quantitative screening and initial analysis, fundamental research, and portfolio construction.

The Causeway Global Value portfolio is a typically 35-55 stock portfolio, typically with a value bias. Sector and regional weights are by-products of our bottom-up approach to stock selection.



BFM Causeway Global Value

MSCI ACWI Value NR USD

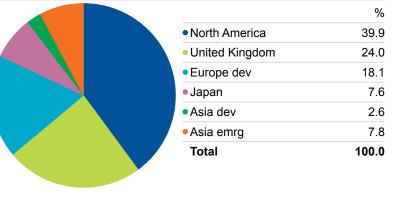




-BFM Causeway Global Value 124.5 -MSCI ACWI Value NR USD 123.7

Top 10 Holdings		Risk Statistics	
	Portfolio Weighting %		5 Years
Volkswagen AG	3.66	Alpha	-1.80
Takeda Pharmaceutical Co Ltd	3.45	Beta	1.00
China Mobile Ltd	3.07	R2	87.26
Halliburton Co	3.01	Std Dev	11.88
UniCredit SpA	3.01		
Micro Focus International PLC	2.98	Sharpe Ratio	0.36
Sabre Corp	2.77	Batting Average	46.67
ABB Ltd	2.74		
Oracle Corp	2.71		
Citigroup Inc	2.70		

Equity Regional Exposure



Past performance is no guarantee of future performance. The price of the shares of each Fund and the income received from each Fund may go down as well as up, and investors may note get back the full amount that they invested. Investment in any of the Funds involves risks described in the Funds' prospectus. Currency fluctuations will affect the value of overseas investments.

Information provided by BF&M Investment Services Limited, licensed to conduct Investment Business by the Bermuda Monetary Authority under the Investment Business Act.

